Original Paper

Internet and Telerehabilitation-Delivered Management of Rotator Cuff–Related Shoulder Pain (INTEL Trial): Randomized Controlled Pilot and Feasibility Trial

Peter Malliaras¹, BPhysio, PhD; Kate Cridland¹, BPhysio; Ruben Hopmans¹, BMM, MIT; Simon Ashton¹, BPhysio; Chris Littlewood², BPhysio, Phd; Richard Page³, BMedSci, MBBS; Ian Harris^{4,5,6}, MBBS, PhD; Helen Skouteris⁷, BSc, PhD; Terry Haines⁸, BPhysio, PhD

Corresponding Author:

Peter Malliaras, BPhysio, PhD

Physiotherapy Department, School of Primary and Allied Health Care, Faculty of Medicine Nursing and Health Science Monash University

Moorooduc Hwy, Frankston

Melbourne, 3199

Australia

Phone: 61 0400206480

Email: peter.malliaras@monash.edu

Abstract

Background: Rotator cuff—related shoulder pain (RCRSP) is a common and disabling musculoskeletal condition. Internet-based and telerehabilitation delivery of recommended care may improve access to care and improve adherence and outcomes.

Objective: The primary aim of this pilot randomized controlled trial was to assess the feasibility of a 12-week internet-delivered intervention for RCRSP comparing advice only, recommended care, and recommended care with group-based telerehabilitation.

Methods: Reporting was in accordance with the Consolidated Standards of Reporting Trials (CONSORT) checklist for pilot and feasibility trials. People with a primary complaint of RCRSP for 3 months or longer were identified via a paid Facebook strategy. Screening involved an online questionnaire followed by a 20-minute telehealth assessment. Participants were randomly allocated (via a Zelen design) to receive (1) advice only, (2) recommended care (internet-delivered evidence-based exercise and education), or (3) recommended care and telerehabilitation (including a weekly group teleconference session). Progression criteria for a full-scale trial included (1) recruitment of 20% or greater of eligible participants, (2) acceptable adherence (two or more of the three prescribed weekly sessions) among 70% or greater of participants, (3) 80% or greater retention of participants, (4) absence of intervention-related serious adverse events, and (5) 80% or greater response rates to questionnaires. Secondary clinical and patient knowledge outcomes were collected (via email or text) at baseline, six weeks, and 12 weeks (for clinical and patient knowledge), and within-group change was reported descriptively.

Results: We enrolled 36 of 38 (95%) eligible participants and all participants were recruited within a 3-week period. Of the 36 participants, 12 participants were allocated to each of the three trial arms. The mean age of participants was between 51 and 56 years, and 83% (10/12) to 92% (11/12) were female. Retention at the 12-week endpoint was 94% (34/36) and response to email questionnaires at other time points was 83% or greater. We found acceptable adherence (defined as greater than 70% of participants performing exercise 2 or 3 times/week) in the recommended care group with telerehabilitation but not in the recommended care group without telerehabilitation. There was a total of 24 adverse events over 108 person-months of observation. All adverse



¹Physiotherapy Department, School of Primary and Allied Health Care, Faculty of Medicine Nursing and Health Science, Monash University, Melbourne, Australia

²Faculty of Health, Psychology and Social Care, Manchester Metropolitan University, Manchester, United Kingdom

³Barwon Orthopaedic Research and Education, Barwon Health and School of Medicine, Deakin University, Geelong, Australia

⁴Whitlam Orthopaedic Research Centre, Ingham Institute for Applied Medical Research, Sydney, Australia

⁵South Western Sydney Clinical School, University of New South Wales, Sydney, Australia

⁶Liverpool Hospital, Sydney, Australia

⁷Monash Centre for Health Research and Implementation, School of Public Health and Preventive Medicine, Monash University, Melbourne, Australia

⁸School of Primary and Allied Health Care, Faculty of Medicine Nursing and Health Science, Monash University, Melbourne, Australia

events were mild or moderate (mainly muscle and shoulder symptoms), with the exception of one instance of elective surgery (unrelated to the person's shoulder condition).

Conclusions: Our prespecified success criteria were met or exceeded, but there was a gender imbalance toward women. It is feasible to progress to a fully powered trial, but strategies to address the gender imbalance need to be implemented.

Trial Registration: Australian New Zealand Clinical Trials Registry (ACTRN12620000248965); https://tinyurl.com/yy6eztf5

(JMIR Mhealth Uhealth 2020;8(11):e24311) doi: 10.2196/24311

KEYWORDS

rotator cuff; tendinopathy; shoulder; telemedicine; telerehabilitation; randomized controlled trial; pilot; feasibility; pain; internet-delivered intervention

Introduction

Rotator cuff-related shoulder pain (RCRSP) is a common and disabling musculoskeletal condition. The estimated point prevalence of shoulder pain among adults is between 15% and 27% [1], and RCRSP is regarded as the most common cause, accounting for 70% of cases [2]. RCRSP can severely limit work and daily functions, including dressing and personal care, and can lead to substantial societal burden through utilization of health care resources and work absenteeism [1,3]. Up to 40% of those affected experience ongoing pain and disability beyond 12 months and many eventually require further interventional care (eg, injection, surgery) [1]. The estimated annual cost of managing shoulder pain is US \$5,234.54 per person in 2009, and this is heavily influenced by sick leave and surgical costs [4].

Clinical practice guidelines recommend up to 12 weeks of conservative care (activity, medication, and exercise) for first presentation of RCRSP prior to considering imaging or surgery [5-7]. In contrast, high rates of imaging for first presentation of RCRSP were observed in a general practitioner (GP) database study (55%) [8] and a survey of GPs (82%) [9], both undertaken in Australia. One in 6 GPs would also refer for surgical opinion [9]. These imaging and surgical referral practices involve significant costs and, in some cases, unnecessary surgery [10], and may partly explain the doubling of rotator cuff–related surgeries and tripling of associated costs in Western Australia in just over a decade (2001-2013) [11].

Although the decision is multifactorial, one reason clinicians provide care that is not guideline recommended is to appease patients [12,13]. Pressure from patients for imaging and surgical referrals may stem from beliefs about the relevance of pathoanatomy and imaging findings [14,15]. Further, patients' beliefs about expected outcomes are strong predictors of conservative care outcomes for shoulder pain [16] and RCRSP [17]. Educating patients directly about their condition and recommended care has the potential to improve health literacy, quality of care, and health outcomes [18-20]. Additionally, patient-directed education circumvents clinician-related barriers to recommended care that can be challenging to influence.

By increasing access to guideline-recommended care, internet-based delivery of patient-directed recommended care may improve quality of care and outcomes. Internet-based delivery of patient-direct recommended care is convenient and enables care delivery to people in rural and remote regions

[21-23]. However, internet delivery of health care (eg, for low back pain and chronic pain) has demonstrated heterogeneous effects on health care use and clinical outcomes [24,25]. Telerehabilitation may improve outcomes of internet-based care delivery [26] and reduce attrition [27] and may be able to replace face-to-face care that includes exercise [21] while reducing costs [28]. Further, group-based telerehabilitation may be more cost-effective and includes an opportunity for peer-to-peer support, and its outcomes are comparable with those for individual care for musculoskeletal conditions [29]. Internet-based delivery of care with or without telerehabilitation has the potential to improve quality of care and outcomes for people with RCRSP, but it is not known whether investigating these interventions in RCRSP is feasible.

The primary aim of this study was to assess the feasibility of a future substantive randomized controlled trial (RCT) comparing the effectiveness of three internet-delivered interventions for RCRSP (advice only, recommended care, and recommended care with telerehabilitation). Primary feasibility aims included assessing (1) rates of conversion and recruitment, (2) levels of adherence, (3) rate of retention, (4) incidence of adverse events, and (5) response rates to questionnaires. A secondary aim was to explore any signals of treatment effect and variability in clinical outcomes at 6 and 12 weeks.

Methods

Study Design

The study was a 3-arm, parallel-group pilot and feasibility RCT. Study design and reporting were in accordance with the Consolidated Standards of Reporting Trials (CONSORT) eHealth guidelines [30] and extension for randomized pilot and feasibility trials [31], as well as the Consensus on Exercise Reporting Template (CERT) [32]. The trial protocol was prospectively registered on February 26, 2020, at the Australian New Zealand Clinical Trials Registry (ACTRN12620000248965). Ethical approval was granted by the Monash University Human Ethics Committee (No. 22338).

Recruitment Strategy and Incentive

Thirty-six community-dwelling people with RCRSP were recruited and randomized into 3 groups (12 individuals per group). Recruitment was via a paid Facebook campaign. To compensate them for their time, participants were incentivized by receiving an Aus \$100 (US \$70) shopping voucher on completion of their 12-week questionnaire (regardless of other



outcome data returned). This strategy was considered important to improve participant retention [33-35].

Internet Eligibility Screening

Inclusion was based on the following question set (they were excluded if they answered one or more questions with the response indicated in parenthesis): (1) Has your shoulder problem been diagnosed by a health professional as frozen shoulder, arthritis, a labral tear, instability? (yes), (2) Is your shoulder pain a result of a shoulder dislocation? (yes), (3) Is your shoulder pain mainly around the area shown in the photos (anterolateral upper arm/shoulder pain)? (no), (4) Is your shoulder pain made worse by neck movement? (yes), (5) Is your shoulder pain brought on by moving your arm above your head? (no), and (6) Are you able to lift your arm to the height in the photo (90 degrees of elevation)? (no). The last question was designed to exclude people with massive rotator cuff tears involving multiple tendons or frozen shoulder [7]. People who were younger than 18 years, had shoulder pain for less than 3 months, had had prior surgery for their currently most symptomatic shoulder, or who had another complaint more troubling than their shoulder were excluded. People were also excluded if they indicated that they were severely depressed; taking recreational drugs, oral steroids (eg, prednisolone), or blood thinning medications (eg, warfarin); had angina, heart problems, or severe middle abdominal or upper back pain; had a history of cancer; had recent dizziness, blurred vision, slurred speech, difficulty swallowing, falls, or unsteadiness; or had a recent seizure. People excluded were advised to seek advice from their GP.

Telerehabilitation Eligibility Screening

We undertook a 20-minute teleconference (Zoom) session with participants to check answers to questions 1 to 6 described above (regardless of answers to these questions). This was only done with people who passed the remaining online screening questions.

Randomization

Participants who passed both screening stages completed an electronic consent form and were then eligible to be randomized. We utilized the two-stage Zelen randomization process in order to minimize refusal to participate related to randomization and reduce attrition (which is relatively common in the context of internet-based interventions) related to resentful demoralization in the active control group. Eligible participants were initially informed and consented to participate in a single-cohort study involving the advice-only group. The cohort was then randomized into the three groups. People randomized to one of the two intervention groups were invited to join their allocated group and were provided with information about the recommended care provided in these groups. If they agreed, they completed a second electronic consent form specific to group allocation. Randomization was via computer-generated random number sequence. To ensure allocation concealment, a researcher who had no contact or knowledge of any characteristics of the participants performed the randomization. Once participants were screened, the independent researcher accessed the trial database and

randomized the 36 included participants. The same researcher then initiated (via emails to the participants) treatment for people in the advice-only and recommended care groups, and allocated (randomly) 3 participants to each of the 4 physiotherapists providing care in the recommended care and telerehabilitation group.

Blinding

The trial was single-blind (assessors), as all outcomes were collected via self-report questionnaires. Clinicians providing the telerehabilitation intervention were aware of treatment allocation. Because of the Zelen design, all participants perceived receiving an intervention, and participants in the recommended care groups knew their intervention contained additional components.

Baseline Assessment

Baseline assessment was via an online questionnaire and included demographic factors, medical history, site and duration of symptoms, previous treatments, and baseline outcomes (described below).

Internet Intervention Content Development

Content was based on available guidelines, systematic reviews and consensus statements [5-7,36-41]. In developing the education intervention, we also sought the views of 8 international clinical shoulder researchers (semistructured interviews) [42] and 8 patients with RCRSP (focus group).

Internet Intervention Format and Testing

Interventions included text, infographics, and videos (created with Powtoon animation software; Powtoon Ltd). Following development of the content for each of the groups, the international clinical shoulder researchers and patients were invited to provide feedback regarding the accuracy, adequacy, and clarity of the content. The Patient Education Materials Assessment Tool (PEMAT) was used to assess understandability and actionability of the multimedia education content [43]. Minor changes were made (layout and wording) based on clinician and patient feedback and the PEMAT results.

Internet-Based Interventions

Each of the internet-based interventions was 12 weeks in duration.

Advice Only

The advice-only group received education about the rotator cuff muscles and risk factors (Multimedia Appendix 1) and advice about modifying general and work-related activities (Multimedia Appendix 2) consistent with current guidelines [5,6]. Activity modification was labelled an intervention so that participants perceived that they were receiving treatment. Participants were advised to continue day-to-day and work activities if pain during these tasks was "acceptable" (a score of 4 or less on an 11-point numerical rating scale, with 10 representing worst pain imaginable) [44]. It was also acceptable for pain after activity to increase if it returned to pre-exercise levels within a reasonable period [44]. Participants were advised to stop or modify (ie, reduce volume of) activities until they could be performed with acceptable pain.



Advice With Recommended Care

Recommended care included exercise (described below) and education about the causes of RCRSP and pain mechanisms, as well as education about exercise and other treatments and their effectiveness and potential harms (Multimedia Appendix 3). Emphasis was on addressing knowledge gaps and barriers and enablers to recommended care. For example, challenging participants' understanding of the relevance of tendon structure and imaging [15], expectations from exercise interventions, and pain and exercise self-efficacy [16]. The education intervention was informed by adult learning theory [45] and evidenced-based principles of self-management and cognitive behavioral therapy [46].

Advice With Recommended Care and Telerehabilitation

The group receiving recommended care and telerehabilitation was identical to the recommended care group, but it also received a weekly telerehabilitation session with a physiotherapist via free videoconferencing software (Zoom; Zoom Video Communications Inc). Participants were provided with information about how to set up the telerehabilitation environment, including how to position their phone, tablet, or laptop (desktops were discouraged), video settings, and camera angle. Prior to starting, the telerehabilitation environment was extensively piloted for this context. In the first two rehabilitation sessions (60 minutes each), the physiotherapists presented PowerPoint slides (screensharing via Zoom) providing education about RCRSP (Session 1: Understanding RCRSP and the treatments available; Session 2: Exercise and self-management). In the remaining sessions (30 minutes each), the physiotherapists prompted discussion about pain and pathology beliefs, exercise expectations, and individual physical activity goals, as well as monitoring and providing feedback regarding exercise fidelity.

Exercise Intervention

The exercise approach was identical for the recommended care and recommended care and telerehabilitation groups and was based on available evidence and expert consensus [37-40,47]. Two exercises were included (Figure 1): shoulder elevation in standing position from 10 to 150 degrees, and external rotation in side-lying position, full range. Elevation was performed as shoulder abduction, scapular plane elevation or flexion, depending on acceptable pain response (as defined above) and patients' preference. Progression and regression were based on pain or how difficult the exercise was (Multimedia Appendix 4). If pain during exercise was 5 or greater on the 11-point numerical rating scale or the exercise was too difficult (allocated repetitions could not be completed), the following modifications were trialed (in this order): (1) reduce load if participant was using a weight, (2) reduce range of motion and/or the number of repetitions, or (3) revert to isometric hold exercise. This process was reversed to progress exercise when the pain was acceptable or the allocated volume did not achieve muscular fatigue (defined below). Participants were instructed to perform the exercises 3 times per week for 12 weeks: 3 sets of 15 repetitions and 4 seconds per cycle for isotonic exercises (2-second concentric and 2-second eccentric phase) or 6 sets of 30 seconds for isometric exercise, with a 2-minute rest between each set. Fatigue was defined as self-reported inability to complete a further complete repetition. Participants were encouraged to use a heavier weight if they felt they could do 17 repetitions or more, or a lighter weight if they could do 13 repetitions or fewer). Participants were advised to adjust the weight in 0.5 kg or 1 kg increments and use their own dumbbells at home or an empty container (eg, large plastic milk container) filled with water until it approximated the desired weight. Participants entered pain and fatigue data onto the website (Multimedia Appendix 5) prior to commencing the exercise session and after each set of exercise, and the algorithm provided guidance on progression and regression.



Figure 1. External rotation and elevation exercises.



Behavioral Strategies for Intervention Groups

Strategies to improve adherence included an interactive website-based exercise progression and regression tool with built-in electronic exercise diary (Multimedia Appendix 5), allowing patients some choice in exercise selection (ie, elevation plane), challenging cognitions and beliefs that might impact adherence (eg, pain beliefs or fear avoidance, as described above), and providing regular feedback and monitoring (telerehabilitation group) [48].

Physiotherapist Recruitment and Training

Four registered physiotherapists working in primary care settings with experience managing shoulder conditions were recruited to deliver the telerehabilitation interventions. The physiotherapists participated in four 1-hour training sessions via teleconference to learn about the intervention and standardize the delivery of care.

Primary Feasibility Outcomes

The following outcomes (based on a high-quality trial undertaken in the same geographical region and using similar recruitment strategies [49]) were used to determine feasibility (ie, yes, no, or modifications required) for a substantive RCT:

- the number of eligible participants who consented and were randomized (feasible defined as 20% or greater).
- exercise adherence—participants were asked whether they
 completed 0, 1, 2, or 3 or more of the 3 prescribed sessions
 per week; acceptable adherence was defined as 70% or
 more participants in a group completing 2 or more
 prescribed exercise sessions) per week.
- rate of retention (feasible defined as 80% or greater).
- response rates to questionnaire outcomes (feasible defined as 80% or greater).
- incidence of adverse events—adverse events were defined as any symptom experienced during the trial that may or may not be causally related to the intervention; the frequency (number of participants and number of adverse events), type (eg, muscle soreness), and severity (mild: lasting less than 7 consecutive days; moderate: lasting 7 consecutive days or longer; severe: results in death, life-threatening complication, hospitalization, surgery, permanent or temporary physical disability, congenital abnormalities, or any findings the research team believed could lead to significant health hazards).

Adverse events and adherence were reported via email questionnaire at 4, 8, and 12 weeks.



Outcomes for Economic Evaluation

Outcomes for economic evaluation were included to assess the feasibility of collection in a future full-scale trial (feasible defined as a response rate of 80% or greater). Health care use related to RCRSP was assessed with a patient questionnaire. Productivity (including absenteeism and presenteeism) was measured using the iMTA Productivity Cost Questionnaire [50]. These outcomes were collected via email questionnaire at 4, 8, and 12 weeks. Costs were divided into direct costs (intervention related and other) and indirect costs (including absenteeism and presenteeism). Physiotherapists' hourly rate was assumed to be Aus \$150 (US \$106) and average Australian hourly rate to be Aus \$60 (US \$42).

Secondary Clinical Outcomes

Clinical outcomes were assessed at baseline, 6 weeks, and 12 weeks via email questionnaire as follows:

- pain and function—measured with the Shoulder Pain and Disability Index (SPADI), a validated questionnaire [51] that has been used extensively among people with RCRSP; the minimal clinically important difference (MCID) for SPADI among people with RCRSP is reported to be between 8 and 13 points [52].
- global rating of change—measured using the patient Global Rating of Change (GROC) 11-point Likert scale [53]; participants were asked to rate how their shoulder pain had changed since receiving the intervention.
- worst pain in the last 7 days—measured using the 100-mm visual analog scale (VAS; zero=no pain, 100=worst pain possible).
- health-related quality of life—measured with the EuroQol 5D-5L (EQ5D), a validated and reliable tool [54], including 5 domains (mobility, self-care, usual activities, pain/discomfort, and anxiety/depression).
- kinesiophobia (fear of movement)—measured with the Tampa Scale for Kinesiophobia (TSK), which has been validated among people with musculoskeletal pain [55].

- pain catastrophizing—measured with the Pain Catastrophizing Scale (PCS), a validated measure of pain catastrophizing [56].
- pain self-efficacy—measured with the reliable, valid, and responsive short form of the Pain Self-Efficacy Questionnaire (PSEQ) [57].
- RCRSP knowledge—assessed with a custom knowledge test at 0 (pre- and immediately post-education), 6, and 12 weeks. The questionnaire was developed based on the patient knowledge questionnaire for patients with osteoarthritis (OA) [58] and included 16 multiple-choice questions (6 questions about the disease, eg, risks and symptoms, and 10 questions about treatments, and treatment efficacies and harms). Psychometric properties of this scale were evaluated and deemed acceptable.

If participants did not complete email questionnaires within 7 days, they were reminded via email (2 emails/week) and later via a phone call.

Statistical Analysis

Data were analyzed using SPSS (version 25; IBM Corp). Frequencies and proportions were found for categorical data, means and SDs for continuous data, and medians and IQRs for ordinal data. This pilot RCT was not powered to detect comparative treatment effects; however, within-group mean differences and 95% CIs as well as within-group standardized mean differences (SMDs, mean difference/pooled SD) were reported for change between baseline and 6 weeks and between baseline and 12 weeks. The SMD was interpreted in the following way: 0.2=small effect, 0.5=moderate effect, 0.8=large effect, and 1.2=very large effect [59]. The GROC was dichotomized, where a successful outcome was defined as "moderately better," "much better," or "very much better" on this scale [53].

Results

Demographic data for the 36 participants recruited are shown in Table 1. The mean age of participants was 53.9 (SD 12.0) years and 89% (32/36) of the cohort was female.



Table 1. Demographic information of study participants.

Demographic factor	Advice only (n=12)	Recommended care (n=12)	Recommended care and telerehabilitation (n=12)
Age (years), mean (SD)	53.7 (11.5)	51.3 (13.7)	56.6 (11.0)
Female, n (%)	11 (92)	10 (83)	11 (92)
Height (cm), mean (SD)	166.3 (7.0)	170.8 (11.8)	165.1 (8.2)
Mass (kg), mean (SD)	84.3 (24.7)	74.9 (16.9)	76.4 (12.6)
BMI (kg/m²), mean (SD)	30.9 (10.3)	25.9 (5.7)	28.0 (4.2)
Employed, n (%)	6 (50)	8 (67)	5 (42)
Residence, n (%)			
Urban	7 (58)	9 (75)	9 (75)
Other urban	4 (25)	2 (17)	3 (25)
Rural	1 (8)	1 (8)	0 (0)
Affected/worst side is right side, n (%)	8 (67)	6 (50)	7 (58)
Duration of symptoms (weeks), mean (SD)	27.6 (17.1)	42.5 (17.7)	33.8 (20.0)
Prior exercise treatment, n (%)	8 (67)	8 (67)	9 (75)
Prior activity modification, n (%)	2 (17)	5 (42)	6 (50)
Prior shoulder imaging, n (%)	3 (25)	6 (50)	3 (25)
SPADI, mean (SD)	30.6 (17.7)	37.3 (16.7)	41.8 (19.0)
Worst pain in the previous week, mean (SD)	5.4 (2.8)	7.5 (2.0)	6.3 (3.8)
Comorbidities, n (%)			
Osteoarthritis	5 (42)	0 (0)	3 (25)
Rheumatoid arthritis	0 (0)	2 (17)	0 (0)
Inflammatory bowel disease	1 (8)	0 (0)	0 (0)
Fibromyalgia	0 (0)	2 (17)	0 (0)
Hypertension	1 (8)	0 (0)	1 (8)
Hypercholesterolemia	0 (0)	2 (17)	5 (42)
Diabetes	1 (8)	1 (8)	3 (25)

Primary Feasibility Outcomes

Rate of Conversion and Recruitment

The CONSORT flow diagram is shown in Figure 2. The total cost of the Facebook advertising campaign was Aus \$2,146.02 (US \$1512.94). The campaign was active for 21 days over 4

weeks—average cost of Aus \$59.61 (US \$42.03) per participant recruited)—which generated 71,201 impressions and 2492 clicks to the trial site. There were 68 potentially eligible participants who were screened via teleconference, of which 38 were eligible and 36 consented to participate (rate of conversion=36/38=95% of eligible participants recruited). All 36 participants were recruited in 1 calendar month.



Facebook impressions n=71201 Click through to site n=2492 Attempted online screening n=426 Excluded n=305; Screening criteria not met n=260 Incomplete responses n=45 Eligible for Screened teleconference screening n=121 Excluded n=53; Not contactable Excluded post teleconference n=32 Teleconference Already receiving treatment n = 6 Screened screening completed Adhesive capsulitis n = 5 n=68 Pain with cervical movement n = 4 Shoulder instability n = 4 No overhead pain n = 3 Pain not anterolateral shoulder n = 2 Pain <8 weeks duration n = 2 Thoracic outlet syndrome n = 1 Pain post shoulder dislocation n = 1 Previous shoulder arthroscope n = 1 Consented and included Other injury impacting participation n = 1 Enrolment Declined participation due to time constraints n = 2 after teleconference n=36 Advice only Recommended care Recommended care + tele Allocation Allocated to intervention n=12 Allocated to intervention n=12 Allocated to intervention n=12 Lost to follow-up n=2 Lost to follow-up n=1 Lost to follow-up n=0 6 weeks Discontinued intervention (not Discontinued intervention n=0 Discontinued intervention n=0 interested in intervention) n=1

Lost to follow-up n=0

Discontinued intervention n=0

Figure 2. Consolidated Standards of Reporting Trials (CONSORT) flow diagram. tele: telerehabilitation.

Retention and Email Questionnaire Response Rates

12 weeks

The questionnaire data at 12 weeks were submitted via email by 34 participants (34/36, 94% retention). Response to email questionnaires at 4 weeks (32/36, 88%), 6 weeks (32/36, 88%), and 8 weeks (30/36, 83%) were also acceptable.

Lost to follow-up n=1

Discontinued intervention (not

interested in intervention) n=1

Exercise and Telerehabilitation Adherence

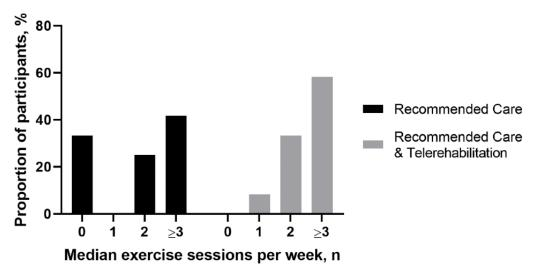
Acceptable exercise adherence was achieved in the recommended care group (11/12, 92%) but not without telerehabilitation (8/12, 67%) (Figure 3). One-third (4/12, 33%) of people in the recommended care without telerehabilitation group performed no exercise at all. A mean of 10.6 (SD 1.4) out of 12 (88%) teleconference sessions were attended.

Lost to follow-up n=0

Discontinued intervention n=0



Figure 3. Exercise adherence in patients receiving recommended care and recommended care with telerehabilitation.



Adverse Events

Adverse events reported were classified as either mild or moderate (Table 2). There was 1 serious adverse event—a participant in the recommended care with telerehabilitation group had elective surgery (brain surgery unrelated to RCRSP) and was absent from the trial for approximately 3 weeks. Other adverse events in all 3 groups could be categorized as either increased shoulder symptoms or muscle soreness around the shoulder, with the exception of 2 incidences of back pain in the advice-only group.

Table 2. Adverse events and co-interventions.

Co-interventions

Two people (2/12, 17%) in each group reported between 14 and 16 incidences of co-interventions during the trial week (Table 2). Therapy sessions were the most common type of co-interventions, including physiotherapy (only utilized by people in groups that did not include telerehabilitation), chiropractic, massage therapy, or GP visit. Number of days of medication use ranged from 14 to 27 equating to 1.3% to 2.5% of person-days (12 participants x 90-day study period = 1080 person-days).

Adverse event or co-intervention measure	Advice only	Recommended care	Recommended care and telerehabilitation
Adverse events, n (%)			
Participants reporting adverse event	6 (50)	4 (33)	6 (50)
Total number of adverse events	10	7	8
Mild	7 (70)	4 (57)	6 (75)
Moderate	3 (30)	3 (43)	1 (12)
Serious	0 (0)	0 (0)	1 (12)
Co-intervention, n (%)			
Participants using co-interventions	2 (17)	2 (17)	2 (17)
Total number of co-interventions	14	16	15
Therapy sessions	9 (64)	9 (56)	9 (60)
Other interventions	1 (7)	5 (31)	3 (20)
Episodes of medication use	4 (29)	2 (13)	3 (20)
Participants using medication, n (%)	2 (17)	2 (17)	2 (17)
Total number of days of medication use ^a	27	14	24

^aFrom a total of 1080 person-days (12 participants x 90-day study period).

Feasibility of Future Economic Evaluation

The response to health service use questionnaires and iMTA Productivity Cost was acceptable (greater than 80%), indicating it is just as feasible to collect economic outcomes from this

population as it is clinical outcomes. Direct costs were Aus \$195.64 (SD 224.25; US \$137.93), absenteeism was Aus \$223.33 (SD 864.41; US \$157.45), and presenteeism was Aus \$430.23 (SD 752.61; US \$303.31) per person across the cohort.



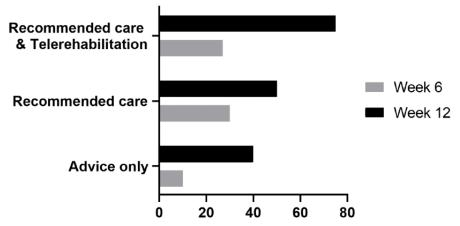
Secondary clinical outcomes

Data for secondary outcomes are presented in Figure 4 and Table 3.

The median knowledge test score was between 6 and 9 of a possible 16 points on the baseline test (Figure 5). Immediately

Figure 4. Global rating of change.

after exposure to the education intervention, the median increased to 14 or 15 points in the groups receiving the recommended care, with a smaller increase in the advice-only group.



% of participants categorized as 'success' on global rating fo change



Table 3. Secondary outcomes (reported as mean [SD]).

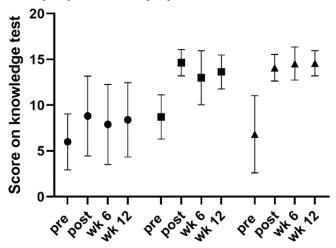
Outcome	Advice only	Recommended care	Recommended care and telerehabilitation
SPADI ^a			
Baseline	30.6 (17.7)	37.3 (16.7)	41.8 (19.1)
Week 6	32.9 (19.9)	27.3 (18.5)	15.0 (9.5)
Week 12	26.6 (22.3)	21.7 (17.8)	12.9 (6.9)
Mean difference at 6 weeks (95% CI)	2.3 (-9.5 to 14.1)	-14.0 (-26.7 to -1.3)	-26.9 (-39.2 to -14.5)
Mean difference at 12 weeks (95% CI)	-4.8 (-20.3 to 10.8)	-16.0 (-26.0 to -6.0)	-28.9 (-40.9 to -28.7)
SMD ^b baseline-week 6	0.1	0.8	1.4
SMD baseline-week 12	0.3	0.9	1.4
Worst pain in previous 7 days			
Baseline	56.8 (17.9)	51.6 (22.4)	59.7 (21.1)
Week 6	55.7 (22.2)	41.5 (22.2)	31.9 (23.1)
Week 12	41.8 (23.1)	44.8 (28.1)	28.1 (25.6)
Mean difference at 6 weeks (95% CI)	-0.2 (-11.3 to 10.9)	-9.3 (-34.9 to 16.29)	-26.8 (-44.8 to -8.9)
Mean difference at 12 weeks, (95% CI)	-15.8 (-33.1 to 1.5)	-3.2 (-19.7 to 13.4)	-31.6 (-49.89 to -13.28)
SMD baseline-week 6	0.1	0.6	1.0
SMD baseline-week 12	0.2	0.6	1.0
rsk ^c			
Baseline	36.0 (7.0)	35.2 (5.8)	35.5 (6.7)
Week 6	37.3 (6.6)	31.5 (8.9)	32.6 (7.5)
Week 12	36.3 (6.5)	30.6 (5.7)	31.1 (6.6)
Mean difference at 6 weeks (95% CI)	-0.2 (-4.2 to 3.8)	-4.8 (-8.8 to -0.8)	-3.6 (-7.2 to 0.1)
Mean difference at 12 weeks, (95% CI)	-1.9 (-5.9 to 2.1)	−5.0 (−7.0 to −3.0)	-4.4 (-8.8 to -0.1)
SMD baseline-week 6	0.0	0.6	0.5
SMD baseline-week 12	0.3	0.8	0.6
PCS ^d			
Baseline	7.3 (9.2)	4.6 (5.8)	4.8 (4.1)
Week 6	8.8 (10.5)	6.0 (10.5)	3.7 (3.3)
Week 12	5.1 (0.5 to 9.7)	2.7 (1.1 to 4.2)	4.0 (1.0 to 7.0)
Mean difference at 6 weeks (95% CI)	0.6 (-1.1 to 2.3)	0.1 (-1.8 to 2.0)	-1.6 (-3.1 to 0.0)
Mean difference at 12 weeks (95% CI)	-3.4 (-7.3 to 0.5)	-2.0 (-4.6 to 0.6)	-0.8 (-3.3 to 1.6)
SMD baseline-week 6	0.0	0.0	0.4
SMD baseline-week 12	0.4	0.5	0.2
PSEQ ^e			
Baseline	50.4 (9.4)	50.1 (9.3)	52.3 (6.9)
Week 6	49.7 (6.4)	51 (7.6)	55.1 (4.1)
Week 12	50.5 (7.9)	54.8 (6.5)	55.6 (5.8)
Mean difference at 6 weeks (95% CI)	-1.1 (-5.1 to 2.9)	1.7 (-7.2 to 10.5)	3.6 (0.8 to 6.3)
Mean difference at 12 weeks, (95% CI)	1.3 (-4.1 to 6.7)	4.2 (-1.6 to 9.9)	3.3 (1.0 to 5.6)
SMD baseline-week 6	0.1	0.2	0.6
SMD baseline-week 12	0.2	0.5	0.5
EQ5D ^f			



Outcome	Advice only	Recommended care	Recommended care and telerehabilitation
Baseline	0.76 (0.11)	0.74 (0.13)	0.74 (0.12)
Week 6	0.73 (0.12)	0.74 (0.12)	0.77 (0.11)
Week 12	0.73 (0.09)	0.77 (0.13)	0.78 (0.07)
Mean difference at 6 weeks (95% CI)	-0.02 (-0.10 to 0.06)	0.02 (-0.08 to 0.12)	0.05 (-0.02 to 0.12)
Mean difference at 12–weeks, (95% CI)	-0.02 (-0.14 to 0.10)	0.01 (-0.10 to 0.12)	0.03 (-0.02 to 0.09)
SMD baseline-week 6	0.2	0.2	0.4
SMD baseline-week 12	0.2	0.1	0.3

^aSPADI: shoulder pain and disability index.

Figure 5. Knowledge test change over time. post: postintervention; pre: preintervention; wk: week.



- Advice only
- Recommended care
- Recommended care & telerehabilitation

Discussion

Principal Findings

Based on our predefined progression criteria, conducting a full-scale RCT to evaluate delivery of care via the internet and telerehabilitation for RCRSP is feasible. Prespecified rates of conversion (36/38, 96%; criterion of greater than 20%), recruitment (36 per month), and retention (34/36, 94%; criterion of greater than 80%) were high, and there were acceptable responses to questionnaire outcomes at all time points (30/36, 83% or higher; criterion of greater than 80%). Adherence was acceptable (2 to 3 sessions per week among more than 70% of participants) for the group receiving recommended care with telerehabilitation (11/12, 92%) but not for the group receiving recommended care without telerehabilitation (8/12, 67%). The trial was not powered to investigate between-group differences,

but we have reported descriptive variability and within-group change data for clinical outcomes in accordance with pilot trial recommendations [60].

Although recruitment was efficient using our social media strategy, there was a gender imbalance favoring women (32/36, 89%). A systematic review of health behavior change interventions also reported much higher participation among women even though both genders were targeted via a social media campaign [61]. Addressing gender balance is an important consideration for a future full-scale trial to ensure that the findings are generalizable to the population with RCRSP. There are reports that men are more likely to respond to Facebook ads that utilize concise text and appeal to leadership themes and masculine themes, and less likely to respond to unisex ads [62]. Facebook also enables targeting ads only to men and this could be used during a full-scale trial if gender imbalance emerged.



^bSMD: standardized mean difference.

^cTSK: Tampa Scale for Kinesiophobia.

^dPCS: Pain Catastrophizing Scale.

^ePSEQ: Pain Self-Efficacy Questionnaire. ^fEQ5D: EuroQol 5D-5L.

By removing cost and travel barriers, our internet and remote interventions may have promoted health-seeking behavior among people who would not ordinarily seek care. Our participants were slightly younger (mean age 54 years versus 60 years) and had slightly lower SPADI scores (37 versus 43) compared with a large, high-quality trial that recruited people with RCRSP via primary care from the same geographic region [49]. However, more people in our trial had tried exercise or physiotherapy treatment (69% versus 38%) [49], indicating that most of our cohort is representative of people who seek care for RCRSP. Nevertheless, strategies to increase the RCRSP severity of people recruited (eg, a minimum SPADI score as an inclusion criterion) may increase the extent to which our cohort is representative of people who seek care for this condition in primary care.

The Zelen randomization design that we used (theoretically) provides two key design advantages: (1) it improves recruitment rates by avoiding consent refusal related to simple randomization, and (2) it reduces attrition (and therefore selection bias) related to resentful demoralization among people in the control group [63]. This approach may have contributed to the efficiency of recruitment and high retention in this feasibility trial. Opting to remain in the original group rather than joining the group that people are randomized to (also referred to as crossover) is another potential issue with the Zelen design [63], but 100% of people accepted the offer of randomization in our trial. A potential limitation of the Zelen design is that people offered additional treatment perceive this as superior to the original care they consented to, but this can be mitigated by careful wording of the trial information to introduce uncertainty about the comparative efficacy of the interventions being tested. Overall, we recommend that researchers consider Zelen's design for internet-based interventions where recruitment and retention may be challenging (eg, where there is no human contact).

Efficient recruitment and high retention rates may also be related to the monetary incentive (Aus \$100 [US \$70] for 12-week outcomes). Previous systematic reviews have reported that monetary incentives can improve retention rates for studies that utilise postal or electronic questionnaires [33-35]. We employed this strategy because of the substantial attrition rates that have been reported in some trials investigating internet interventions aimed at improving health outcomes, including interventions for musculoskeletal conditions [26,64,65]. For example, 45% attrition was reported at 3 months for an internet-delivered physical activity intervention for knee OA [66]. Although we have no knowledge of rates of attrition without the monetary incentive, attrition may be an issue for our interventions, particularly the advice-only intervention (active control).

Contact with a physiotherapist may explain the higher exercise adherence in the group receiving telerehabilitation. Consistent with our findings, there are reports of low adherence for internet-only interventions [67], and a recent study found that website-based exercise with remote physiotherapist support improved adherence (at 4 weeks) compared with the provision of a leaflet explaining the exercises [68]. Participants in our study may have perceived value in telerehabilitation (eg, improved explanation, reassurance, feedback, monitoring,

individualization, and peer support). Alternatively, our findings may be explained by Hawthorne effects [69]. We used behavioral strategies to improve adherence in the internet intervention (eg, electronic exercise diary, addressing beliefs), although "persuasive technologies" such as electronic reminders or tailoring to individual users' needs or personalities may further improve adherence in the group receiving recommended care without telerehabilitation [70].

Comparison With Prior Work

There are numerous internet-only delivery of care interventions targeted toward people with chronic pain as well as OA, but feasibility (retention and adherence) and outcomes have been mixed [26,66,71]. There is also evidence that care for people with musculoskeletal conditions can be successfully delivered via telerehabilitation. Cottrell et al [21] reviewed trials investigating telerehabilitation interventions for musculoskeletal conditions (knee OA, neck pain) and after shoulder and knee The review joint surgery. concluded telerehabilitation-only interventions, which are comparable with our recommended care and telerehabilitation group, were equivalent to face-to-face care for function outcomes. Our intervention is novel in that it blends internet, telerehabilitation, and group-based care delivery for RCRSP.

Strengths

The content of our education intervention was informed by stakeholders, including patients, clinicians, or researchers with expertise in shoulder pain management [42]. Stakeholders helped to determine the education needs for people with RCRSP and subsequently assessed accuracy and clarity of the content and delivery modes. The exercises were based on consensus statements [37,38], systematic reviews [36,39-41], practice guidelines [5-7], and a protocol for a high-quality trial currently underway in the United Kingdom [72]. The intervention incorporated only two exercises to ensure simplicity for the internet-only delivery mode and included behavioral strategies to increase exercise adherence [72].

Limitations

This trial design has limitations. First, generalizability to a primary care population may be improved by implementing strategies to improve the gender balance and recruit people with greater RCRSP severity (as discussed above). Second, we did not measure adherence to recommendations to modify activity behavior (the only intervention component in the advice-only group), which may help to explain findings in this group. Third, the findings may be influenced by placebo and contextual factors given that participants in the intervention groups were aware that they were allocated to an intervention involving additional evidence-based care. In our pragmatic trial design, we chose a control intervention that represents an acceptable standard of care [73]. Fourth, diagnosis was based on remote screening (online and teleconference). Although it was based on guidelines [7], this remote method has not been tested.

Conclusion

Our prespecified success criteria were met or exceeded but there was a gender imbalance toward women. It is feasible to progress



to a fully powered trial, but strategies to address the gender imbalance need to be implemented.

Acknowledgments

Funding for this study was provided by an Arthritis Australia Project Grant (Aus \$30,000 [US \$21,150) and an Australian Physiotherapy Association Physiotherapy Research Fund Seed Grant (Aus \$11,840 [US \$8347]).

Conflicts of Interest

None declared.

Multimedia Appendix 1

Educational materials for advice-only group.

[PDF File (Adobe PDF File), 835 KB-Multimedia Appendix 1]

Multimedia Appendix 2

Activity-modification guide for advice-only group.

[PDF File (Adobe PDF File), 983 KB-Multimedia Appendix 2]

Multimedia Appendix 3

Educational materials for recommended care group.

[PDF File (Adobe PDF File), 976 KB-Multimedia Appendix 3]

Multimedia Appendix 4

Progression and regression criteria for exercise.

[PDF File (Adobe PDF File), 62 KB-Multimedia Appendix 4]

Multimedia Appendix 5

Website interface of exercise progression and regression tool with built-in electronic exercise diary.

[PNG File, 309 KB-Multimedia Appendix 5]

References

- 1. Ottenheijm RP, Joore MA, Walenkamp GH, Weijers RE, Winkens B, Cals JW, et al. The Maastricht Ultrasound Shoulder pain trial (MUST): Ultrasound imaging as a diagnostic triage tool to improve management of patients with non-chronic shoulder pain in primary care. BMC Musculoskelet Disord 2011 Jul 8;12(1). [doi: 10.1186/1471-2474-12-154]
- 2. van der Windt DA, Koes BW, Boeke AJ, Devillé W, De Jong BA, Bouter LM. Shoulder disorders in general practice: prognostic indicators of outcome. Br J Gen Pract 1996 Sep;46(410):519-523 [FREE Full text] [Medline: 8917870]
- 3. Lewis J. Rotator cuff related shoulder pain: Assessment, management and uncertainties. Manual Therapy 2016 Jun;23:57-68. [doi: 10.1016/j.math.2016.03.009]
- 4. Virta L, Joranger P, Brox JI, Eriksson R. Costs of shoulder pain and resource use in primary health care: a cost-of-illness study in Sweden. BMC Musculoskelet Disord 2012 Feb 10;13(1):17 [FREE Full text] [doi: 10.1186/1471-2474-13-17] [Medline: 22325050]
- 5. Diercks R, Bron C, Dorrestijn O, Meskers C, Naber R, de Ruiter T, et al. Guideline for diagnosis and treatment of subacromial pain syndrome. Acta Orthopaedica 2014 May 21;85(3):314-322. [doi: 10.3109/17453674.2014.920991]
- 6. Hopman K. Clinical practice guidelines for the management of rotator cuff syndrome in the workplace. Port Macquarie (Australia): University of New South Wales 2013:80.
- 7. Kulkarni R, Gibson J, Brownson P, Thomas M, Rangan A, Carr AJ, et al. Subacromial shoulder pain. Shoulder & Elbow 2015 Mar 31;7(2):135-143. [doi: 10.1177/1758573215576456]
- 8. Naunton J, Harrison C, Britt H, Haines T, Malliaras P. General practice management of rotator cuff related shoulder pain: A reliance on ultrasound and injection guided care. PLoS ONE 2020 Jan 13;15(1):e0227688. [doi: 10.1371/journal.pone.0227688]
- 9. Buchbinder R, Staples MP, Shanahan EM, Roos JF. General Practitioner Management of Shoulder Pain in Comparison with Rheumatologist Expectation of Care and Best Evidence: An Australian National Survey. PLoS ONE 2013 Apr 16;8(4):e61243. [doi: 10.1371/journal.pone.0061243]
- 10. Traeger AC, Moynihan RN, Maher CG. Wise choices: making physiotherapy care more valuable. Journal of Physiotherapy 2017 Apr;63(2):63-65. [doi: 10.1016/j.jphys.2017.02.003]



- 11. Thorpe A, Hurworth M, O'Sullivan P, Mitchell T, Smith A. Rising trends in surgery for rotator cuff disease in Western Australia. ANZ J Surg 2016 Aug 04;86(10):801-804. [doi: 10.1111/ans.13691]
- 12. Egerton T, Diamond L, Buchbinder R, Bennell K, Slade SC. Barriers and enablers in primary care clinicians' management of osteoarthritis: protocol for a systematic review and qualitative evidence synthesis. BMJ Open 2016 May 27;6(5):e011618. [doi: 10.1136/bmjopen-2016-011618]
- 13. Slade SC, Kent P, Bucknall T, Molloy E, Patel S, Buchbinder R. Barriers to primary care clinician adherence to clinical guidelines for the management of low back pain: protocol of a systematic review and meta-synthesis of qualitative studies. BMJ Open 2015 Apr 21;5(4):e007265-e007265. [doi: 10.1136/bmjopen-2014-007265]
- 14. Cuff A, Littlewood C. Subacromial impingement syndrome What does this mean to and for the patient? A qualitative study. Musculoskeletal Science and Practice 2018 Feb;33:24-28. [doi: 10.1016/j.msksp.2017.10.008]
- 15. Gillespie MA, Mącznik A, Wassinger CA, Sole G. Rotator cuff-related pain: Patients' understanding and experiences. Musculoskeletal Science and Practice 2017 Aug;30:64-71. [doi: 10.1016/j.msksp.2017.05.009]
- 16. Chester R, Jerosch-Herold C, Lewis J, Shepstone L. Psychological factors are associated with the outcome of physiotherapy for people with shoulder pain: a multicentre longitudinal cohort study. Br J Sports Med 2016 Jul 21;52(4):269-275. [doi: 10.1136/bjsports-2016-096084]
- 17. Kuhn JE, Dunn WR, Sanders R, An Q, Baumgarten KM, Bishop JY, et al. Effectiveness of physical therapy in treating atraumatic full-thickness rotator cuff tears: a multicenter prospective cohort study. Journal of Shoulder and Elbow Surgery 2013 Oct;22(10):1371-1379. [doi: 10.1016/j.ise.2013.01.026]
- 18. Dwyer DS, Liu H. The impact of consumer health information on the demand for health services. The Quarterly Review of Economics and Finance 2013 Feb;53(1):1-11. [doi: 10.1016/j.qref.2012.11.002]
- 19. Louw A, Diener I, Butler DS, Puentedura EJ. The Effect of Neuroscience Education on Pain, Disability, Anxiety, and Stress in Chronic Musculoskeletal Pain. Archives of Physical Medicine and Rehabilitation 2011 Dec;92(12):2041-2056. [doi: 10.1016/j.apmr.2011.07.198]
- 20. Smeets RJ, Vlaeyen JW, Kester AD, Knottnerus JA. Reduction of Pain Catastrophizing Mediates the Outcome of Both Physical and Cognitive-Behavioral Treatment in Chronic Low Back Pain. The Journal of Pain 2006 Apr;7(4):261-271. [doi: 10.1016/j.jpain.2005.10.011]
- 21. Cottrell MA, Galea OA, O'Leary SP, Hill AJ, Russell TG. Real-time telerehabilitation for the treatment of musculoskeletal conditions is effective and comparable to standard practice: a systematic review and meta-analysis. Clin Rehabil 2016 May 02;31(5):625-638. [doi: 10.1177/0269215516645148]
- 22. Cottrell MA, Russell TG. Telehealth for musculoskeletal physiotherapy. Musculoskeletal Science and Practice 2020 Aug;48:102193. [doi: 10.1016/j.msksp.2020.102193]
- 23. Dekkers T, Melles M, Groeneveld BS, de Ridder H. Web-Based Patient Education in Orthopedics: Systematic Review. J Med Internet Res 2018 Apr 23;20(4):e143. [doi: 10.2196/jmir.9013]
- 24. Macea DD, Gajos K, Daglia Calil YA, Fregni F. The Efficacy of Web-Based Cognitive Behavioral Interventions for Chronic Pain: A Systematic Review and Meta-Analysis. The Journal of Pain 2010 Oct;11(10):917-929. [doi: 10.1016/j.jpain.2010.06.005]
- 25. Li Y, Tse MYM. An Online Pain Education Program for Working Adults: Pilot Randomized Controlled Trial. J Med Internet Res 2020 Jan 14;22(1):e15071. [doi: 10.2196/15071]
- 26. Bender JL, Radhakrishnan A, Diorio C, Englesakis M, Jadad AR. Can pain be managed through the Internet? A systematic review of randomized controlled trials. Pain 2011;152(8):1740-1750. [doi: 10.1016/j.pain.2011.02.012]
- 27. Andersson G. Using the Internet to provide cognitive behaviour therapy. Behaviour Research and Therapy 2009 Mar;47(3):175-180. [doi: 10.1016/j.brat.2009.01.010]
- 28. Fatoye F, Gebrye T, Fatoye C, Mbada CE, Olaoye MI, Odole AC, et al. The Clinical and Cost-Effectiveness of Telerehabilitation for People With Nonspecific Chronic Low Back Pain: Randomized Controlled Trial. JMIR Mhealth Uhealth 2020 Jun 24;8(6):e15375. [doi: 10.2196/15375]
- 29. O'Keeffe M, Hayes A, McCreesh K, Purtill H, O'Sullivan K. Are group-based and individual physiotherapy exercise programmes equally effective for musculoskeletal conditions? A systematic review and meta-analysis. Br J Sports Med 2016 Jun 24;51(2):126-132. [doi: 10.1136/bjsports-2015-095410]
- 30. Eysenbach G. CONSORT-EHEALTH: Improving and Standardizing Evaluation Reports of Web-based and Mobile Health Interventions. J Med Internet Res 2011 Dec 31;13(4):e126. [doi: 10.2196/jmir.1923]
- 31. Eldridge SM, Chan CL, Campbell MJ, Bond CM, Hopewell S, Thabane L, et al. CONSORT 2010 statement: extension to randomised pilot and feasibility trials. BMJ 2016 Oct 24:i5239. [doi: 10.1136/bmj.i5239]
- 32. Slade SC, Dionne CE, Underwood M, Buchbinder R. Consensus on Exercise Reporting Template (CERT): Explanation and Elaboration Statement. Br J Sports Med 2016 Oct 05;50(23):1428-1437. [doi: 10.1136/bjsports-2016-096651]
- 33. Bower P, Brueton V, Gamble C, Treweek S, Smith CT, Young B, et al. Interventions to improve recruitment and retention in clinical trials: a survey and workshop to assess current practice and future priorities. Trials 2014 Oct 16;15:399 [FREE Full text] [doi: 10.1186/1745-6215-15-399] [Medline: 25322807]



- 34. Edwards P, Roberts I, Clarke MJ, Diguiseppi C, Wentz R, Kwan I, et al. Methods to increase response to postal and electronic questionnaires. Cochrane Database Syst Rev 2009 Jul 08(3):MR000008. [doi: 10.1002/14651858.MR000008.pub4] [Medline: 19588449]
- 35. Brueton VC, Tierney JF, Stenning S, Meredith S, Harding S, Nazareth I, et al. Strategies to improve retention in randomised trials: a Cochrane systematic review and meta-analysis. BMJ Open 2014 Feb 04;4(2):e003821. [doi: 10.1136/bmjopen-2013-003821]
- 36. Haik MN, Alburquerque-Sendín F, Moreira RFC, Pires ED, Camargo PR. Effectiveness of physical therapy treatment of clearly defined subacromial pain: a systematic review of randomised controlled trials. Br J Sports Med 2016 Jun 10;50(18):1124-1134. [doi: 10.1136/bjsports-2015-095771]
- 37. Klintberg IH, Cools AMJ, Holmgren TM, Holzhausen AG, Johansson K, Maenhout AG, et al. Consensus for physiotherapy for shoulder pain. International Orthopaedics (SICOT) 2014 Dec 31;39(4):715-720. [doi: 10.1007/s00264-014-2639-9]
- 38. Littlewood C, Bateman M, Connor C, Gibson J, Horsley I, Jaggi A, et al. Physiotherapists' recommendations for examination and treatment of rotator cuff related shoulder pain: A consensus exercise. PPR 2019 Sep 13;40(2):87-94. [doi: 10.3233/ppr-190129]
- 39. Malliaras P, Johnston R, Street G, Littlewood C, Bennell K, Haines T, et al. The Efficacy of Higher Versus Lower Dose Exercise in Rotator Cuff Tendinopathy: A Systematic Review of Randomized Controlled Trials. Archives of Physical Medicine and Rehabilitation 2020 Oct;101(10):1822-1834. [doi: 10.1016/j.apmr.2020.06.013]
- 40. Naunton J, Street G, Littlewood C, Haines T, Malliaras P. Effectiveness of progressive and resisted and non-progressive or non-resisted exercise in rotator cuff related shoulder pain: a systematic review and meta-analysis of randomized controlled trials. Clin Rehabil 2020 Jun 22;34(9):1198-1216. [doi: 10.1177/0269215520934147]
- 41. Page M, Green S, McBain B, Surace SJ, Deitch J, Lyttle N, et al. Manual therapy and exercise for rotator cuff disease. Cochrane Database Syst Rev 2016 Jun 10(6):CD012224. [doi: 10.1002/14651858.CD012224] [Medline: 27283590]
- 42. White J, Auliffe SM, Jepson M, Burstein F, Hopman R, Morrissey D, et al. 'There is a very distinct need for education' among people with rotator cuff tendinopathy: An exploration of health professionals' attitudes. Musculoskeletal Science and Practice 2020 Feb;45:102103. [doi: 10.1016/j.msksp.2019.102103]
- 43. Shoemaker SJ, Wolf MS, Brach C. Development of the Patient Education Materials Assessment Tool (PEMAT): A new measure of understandability and actionability for print and audiovisual patient information. Patient Education and Counseling 2014 Sep;96(3):395-403. [doi: 10.1016/j.pec.2014.05.027]
- 44. Littlewood C, Malliaras P, Mawson S, May S, Walters SJ. Self-managed loaded exercise versus usual physiotherapy treatment for rotator cuff tendinopathy: a pilot randomised controlled trial. Physiotherapy 2014 Mar;100(1):54-60. [doi: 10.1016/j.physio.2013.06.001]
- 45. Mezirow J. Transformative Learning: Theory to Practice. New Directions for Adult and Continuing Education 2002 Dec 10;1997(74):5-12. [doi: 10.1002/ace.7401]
- 46. Perry J, VanDenKerkhof EG, Wilson R, Tripp DA. Development of a Guided Internet-based Psycho-education Intervention Using Cognitive Behavioral Therapy and Self-Management for Individuals with Chronic Pain. Pain Management Nursing 2017 Apr;18(2):90-101. [doi: 10.1016/j.pmn.2016.12.004]
- 47. Holmgren T, Bjornsson Hallgren H, Oberg B, Adolfsson L, Johansson K. Effect of specific exercise strategy on need for surgery in patients with subacromial impingement syndrome: randomised controlled study. BMJ 2012 Feb 20;344(feb20 1):e787-e787. [doi: 10.1136/bmj.e787]
- 48. Abraham C, Kelly MP, West R, Michie S. The UK National Institute for Health and Clinical Excellence public health guidance on behaviour change: a brief introduction. Psychol Health Med 2009 Jan;14(1):1-8. [doi: 10.1080/13548500802537903] [Medline: 19085307]
- 49. Bennell K, Wee E, Coburn S, Green S, Harris A, Staples M, et al. Efficacy of standardised manual therapy and home exercise programme for chronic rotator cuff disease: randomised placebo controlled trial. BMJ 2010 Jun 08;340:c2756 [FREE Full text] [doi: 10.1136/bmj.c2756] [Medline: 20530557]
- 50. Bouwmans C, Krol M, Severens H, Koopmanschap M, Brouwer W, Roijen LH. The iMTA Productivity Cost Questionnaire. Value in Health 2015 Sep;18(6):753-758. [doi: 10.1016/j.jval.2015.05.009]
- 51. Angst F, Schwyzer H, Aeschlimann A, Simmen BR, Goldhahn J. Measures of adult shoulder function: Disabilities of the Arm, Shoulder, and Hand Questionnaire (DASH) and its short version (QuickDASH), Shoulder Pain and Disability Index (SPADI), American Shoulder and Elbow Surgeons (ASES) Society standardized shoulder assessment form, Constant (Murley) Score (CS), Simple Shoulder Test (SST), Oxford Shoulder Score (OSS), Shoulder Disability Questionnaire (SDQ), and Western Ontario Shoulder Instability Index (WOSI). Arthritis Care Res (Hoboken) 2011 Nov;63 Suppl 11:S174-S188 [FREE Full text] [doi: 10.1002/acr.20630] [Medline: 22588743]
- 52. Roy J, MacDermid JC, Woodhouse LJ. Measuring shoulder function: A systematic review of four questionnaires. Arthritis Rheum 2009 May 15;61(5):623-632. [doi: 10.1002/art.24396]
- 53. Vicenzino B, Collins N, Crossley K, Beller E, Darnell R, McPoil T. Foot orthoses and physiotherapy in the treatment of patellofemoral pain syndrome: a randomised clinical trial. BMC Musculoskelet Disord 2008 Feb 27;9:27 [FREE Full text] [doi: 10.1186/1471-2474-9-27] [Medline: 18304317]



- 54. Page MJ, McKenzie JE, Green SE, Beaton DE, Jain NB, Lenza M, et al. Core domain and outcome measurement sets for shoulder pain trials are needed: systematic review of physical therapy trials. Journal of Clinical Epidemiology 2015 Nov;68(11):1270-1281. [doi: 10.1016/j.jclinepi.2015.06.006]
- 55. Lundberg MKE, Styf J, Carlsson SG. A psychometric evaluation of the Tampa Scale for Kinesiophobia from a physiotherapeutic perspective. Physiotherapy Theory and Practice 2009 Jul 10;20(2):121-133. [doi: 10.1080/09593980490453002]
- 56. Sullivan MJL, Bishop SR, Pivik J. The Pain Catastrophizing Scale: Development and validation. Psychological Assessment 1995;7(4):524-532. [doi: 10.1037/1040-3590.7.4.524]
- 57. Nicholas MK, McGuire BE, Asghari A. A 2-Item Short Form of the Pain Self-Efficacy Questionnaire: Development and Psychometric Evaluation of PSEQ-2. The Journal of Pain 2015 Feb;16(2):153-163. [doi: 10.1016/j.jpain.2014.11.002]
- 58. Hill J, Bird H. Patient knowledge and misconceptions of osteoarthritis assessed by a validated self-completed knowledge questionnaire (PKQ-OA). Rheumatology 2007 Mar 31;46(5):796-800. [doi: 10.1093/rheumatology/kel407]
- 59. Schünemann H. Interpreting results and drawing conclusions. In: Cochrane handbook for systematic reviews of interventions. Hoboken, NJ: Wiley-Blackwell; 2019:403-431.
- 60. Lancaster GA, Thabane L. Guidelines for reporting non-randomised pilot and feasibility studies. Pilot Feasibility Stud 2019 Oct 06;5(1). [doi: 10.1186/s40814-019-0499-1]
- 61. Maher CA, Lewis LK, Ferrar K, Marshall S, De Bourdeaudhuij I, Vandelanotte C. Are Health Behavior Change Interventions That Use Online Social Networks Effective? A Systematic Review. J Med Internet Res 2014 Feb 14;16(2):e40. [doi: 10.2196/jmir.2952]
- 62. Ryan J, Lopian L, Le B, Edney S, Van Kessel G, Plotnikoff R, et al. It's not raining men: a mixed-methods study investigating methods of improving male recruitment to health behaviour research. BMC Public Health 2019 Jun 24;19(1):814 [FREE Full text] [doi: 10.1186/s12889-019-7087-4] [Medline: 31234825]
- 63. Adamson J, Cockayne S, Puffer S, Torgerson DJ. Review of randomised trials using the post-randomised consent (Zelen's) design. Contemporary Clinical Trials 2006 Aug;27(4):305-319. [doi: 10.1016/j.cct.2005.11.003]
- 64. Geraghty AWA, Torres LD, Leykin Y, Perez-Stable EJ, Munoz RF. Understanding attrition from international internet health interventions: a step towards global eHealth. Health Promotion International 2012 Jul 10;28(3):442-452. [doi: 10.1093/heapro/das029]
- 65. Rosser B, Vowles KE, Keogh E, Eccleston C, Mountain GA. Technologically-assisted behaviour change: a systematic review of studies of novel technologies for the management of chronic illness. J Telemed Telecare 2009;15(7):327-338. [doi: 10.1258/jtt.2009.090116] [Medline: 19815901]
- 66. Bossen D, Veenhof C, Van Beek KE, Spreeuwenberg PM, Dekker J, De Bakker DH. Effectiveness of a Web-Based Physical Activity Intervention in Patients With Knee and/or Hip Osteoarthritis: Randomized Controlled Trial. J Med Internet Res 2013 Nov 22;15(11):e257. [doi: 10.2196/jmir.2662]
- 67. Wangberg SC, Bergmo TS, Johnsen JAK. Adherence in Internet-based interventions. Patient Prefer Adherence 2008 Feb 02;2:57-65 [FREE Full text] [Medline: 19920945]
- 68. Lambert TE, Harvey LA, Avdalis C, Chen LW, Jeyalingam S, Pratt CA, et al. An app with remote support achieves better adherence to home exercise programs than paper handouts in people with musculoskeletal conditions: a randomised trial. Journal of Physiotherapy 2017 Jul;63(3):161-167. [doi: 10.1016/j.jphys.2017.05.015]
- 69. Wickström G, Bendix T. The "Hawthorne effect"--what did the original Hawthorne studies actually show? Scand J Work Environ Health 2000 Aug;26(4):363-367 [FREE Full text] [Medline: 10994804]
- 70. Kelders SM, Kok RN, Ossebaard HC, Van Gemert-Pijnen JE. Persuasive System Design Does Matter: a Systematic Review of Adherence to Web-based Interventions. J Med Internet Res 2012 Nov 14;14(6):e152. [doi: 10.2196/jmir.2104]
- 71. Brooks MA, Beaulieu JE, Severson HH, Wille CM, Cooper D, Gau JM, et al. Web-based therapeutic exercise resource center as a treatment for knee osteoarthritis: a prospective cohort pilot study. BMC Musculoskelet Disord 2014 May 17;15(1):158 [FREE Full text] [doi: 10.1186/1471-2474-15-158] [Medline: 24884547]
- 72. Hopewell S, Keene DJ, Maia Schlüssel M, Dritsaki M, Dutton S, Carr A, et al. Clinical and cost-effectiveness of progressive exercise compared with best practice advice, with or without corticosteroid injection, for the treatment of rotator cuff disorders: protocol for a 2x2 factorial randomised controlled trial (the GRASP trial). BMJ Open 2017 Jul 17;7(7):e018004. [doi: 10.1136/bmjopen-2017-018004]
- 73. Ford I, Norrie J. Pragmatic Trials. N Engl J Med 2016 Aug 04;375(5):454-463. [doi: 10.1056/nejmra1510059]

Abbreviations

Aus \$: Australian dollars

CERT: Consensus on Exercise Recording Template **CONSORT:** Consolidated Standards of Reporting Trials

EQ5D: EuroQol 5D-5L **GP:** general practitioner

GROC: Global Rating of Change



iPCQ: iMTA Productivity Cost Questionnaire **MCID:** minimal clinically important difference

OA: osteoarthritis

PCS: Pain Catastrophizing Scale

PEMAT: Patient Education Materials Assessment Tool

PSEQ: Pain Self-Efficacy Questionnaire **RCRSP:** rotator cuff-related shoulder pain

RCT: randomized controlled trial SMD: standardized mean difference SPADI: shoulder pain and disability index TSK: Tampa Scale for Kinesiophobia

VAS: visual analog scale

Edited by L Buis, G Eysenbach; submitted 15.09.20; peer-reviewed by M Moessner, F Alburquerque-Sendin; comments to author 06.10.20; revised version received 14.10.20; accepted 21.10.20; published 18.11.20

Please cite as:

 $Malliaras\ P,\ Cridland\ K,\ Hopmans\ R,\ Ashton\ S,\ Littlewood\ C,\ Page\ R,\ Harris\ I,\ Skouteris\ H,\ Haines\ T$

Internet and Telerehabilitation-Delivered Management of Rotator Cuff-Related Shoulder Pain (INTEL Trial): Randomized Controlled

Pilot and Feasibility Trial

JMIR Mhealth Uhealth 2020;8(11):e24311 URL: http://mhealth.jmir.org/2020/11/e24311/

doi: <u>10.2196/24311</u> PMID: <u>33206059</u>

©Peter Malliaras, Kate Cridland, Ruben Hopmans, Simon Ashton, Chris Littlewood, Richard Page, Ian Harris, Helen Skouteris, Terry Haines. Originally published in JMIR mHealth and uHealth (http://mhealth.jmir.org), 18.11.2020. This is an open-access article distributed under the terms of the Creative Commons Attribution License (https://creativecommons.org/licenses/by/4.0/), which permits unrestricted use, distribution, and reproduction in any medium, provided the original work, first published in JMIR mHealth and uHealth, is properly cited. The complete bibliographic information, a link to the original publication on http://mhealth.jmir.org/, as well as this copyright and license information must be included.

